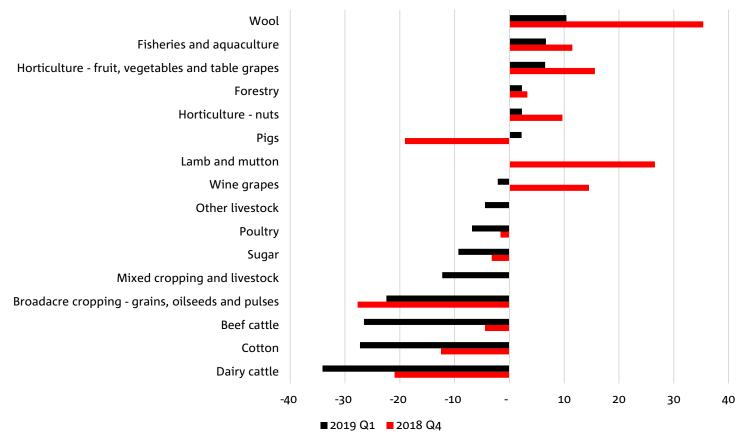


# WHAT IS THE NAB SURVEY TELLING US?

### **AGRI CONDITIONS BY SECTOR**

net balance



 Conditions negative in cropping, cattle and dairy



## WHAT IS THE NAB SURVEY TELLING US?

#### **AGRI CONDITIONS BY STATE**

net balance						
	AUS	NSW	VIC	QLD	WA	SA
roadacre cropping - grains, oilseeds	-22	-56	-33	-8	100	-80

Cotton -56 -27 0 0 -25 0 -8 Sugar 0 -20 0 0 -9 Wine grapes -2 -13 25 0 0 -40 Horticulture - fruit, vegetables and -8 0 0 25 7 0 table grapes Horticulture - nuts 8 2 0 0 0 0 Beef cattle -27 -63 -63 0 50 -40 Dairy cattle -8 -34 -75 -33 -33 -40 Lamb and mutton -19 13 17 0 -20 Wool -6 8 10 33 33 -20 Mixed cropping and livestock -44 -8 75 -60 -12 -11 **Poultry** 0 -7 -13 13 -33 0 Pigs -13 0 0 2 22 17 Other livestock -4 0 8 0 0 -19 Fisheries and aquaculture 7 13 0 25 -33 Forestry -7 8 2 0 0 0

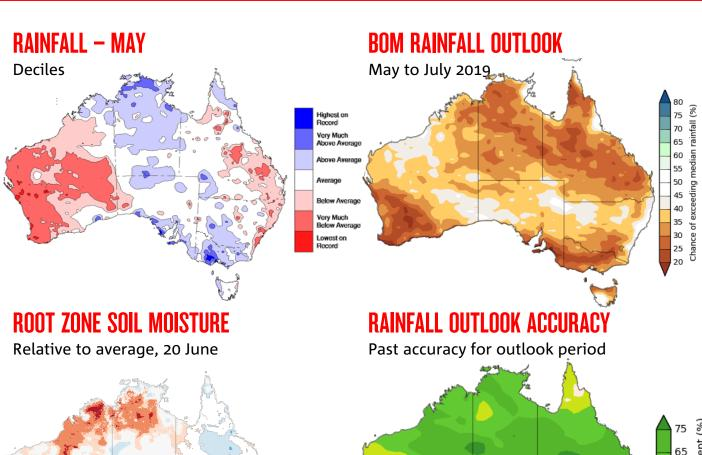
**Source: NAB Group Economics** 

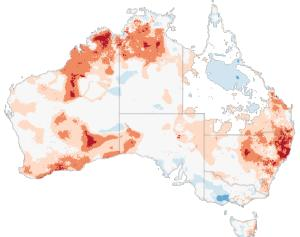


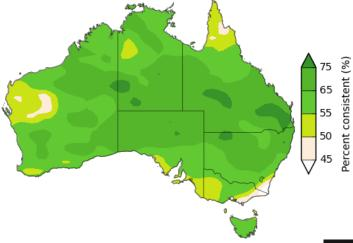
Real challenges in NSW

## SEASONAL CONDITIONS VERY MIXED

- VIC SA Southern NSW looking good
- WA was dry but has seen some rain
- Central west, northern
   NSW and SE Qld looking
   pretty crook overall



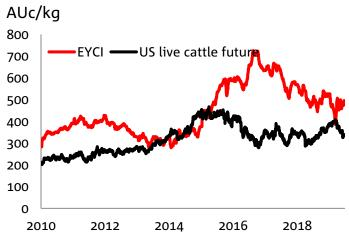




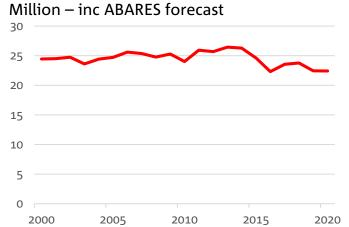
Source: Bureau of Meteorology and NAB Group Economics

## **BEEF CATTLE**

#### **CATTLE PRICES**



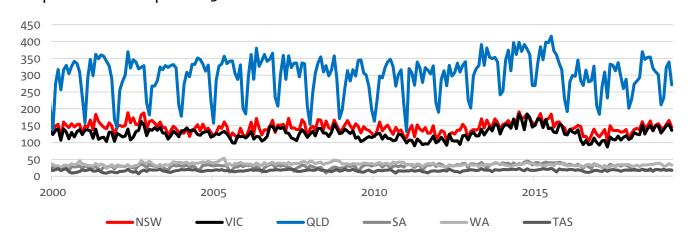
#### NATIONAL BEEF CATTLE HERD



- Cattle prices holding up better than expected – good season will see restocker activity heat up
- Herd numbers lower in 2018-19 – down 6% nationally to 22.5 million (beef only)
- Monthly slaughter data to April shows higher rates in NSW and VIC in 2019 but this is likely to come off (at least in VIC)

#### **CATTLE SLAUGHTER EX CALVES**

'000 per month to April 2019



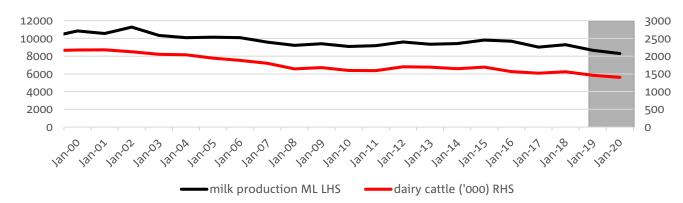
Source: NAB Group Economics, ABARES, Meat and Livestock Australia, Australian Pork, Ausmarket Consultants, Australian Bureau of Statistics, Bloomberg and Profarmer.



# DAIRY PRICES ARE GOOD BUT INPUT COSTS ARE TOO HIGH

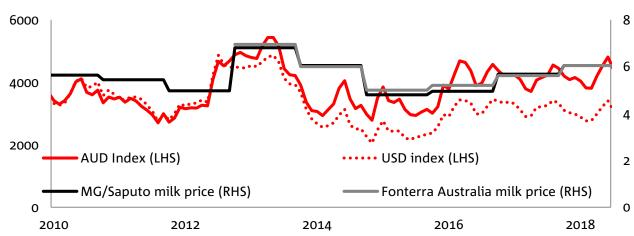
## CATTLE





### DAIRY PRICE - EXPORT AND FARMGATE

\$/t, AUD/kgms (farmgate)



Source: NAB Group Economics, ABARES, Meat and Livestock Australia, Australian Pork, Ausmarket Consultants, Australian Bureau of Statistics, Bloomberg and Profarmer.

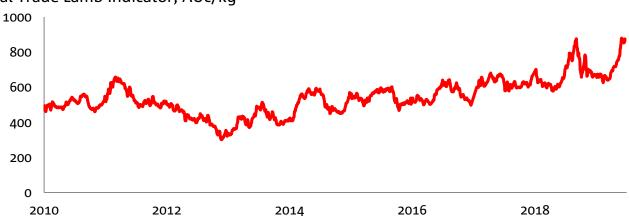
- Dairy price is good but price isn't the problem
- Northern Victoria is ground zero for industry challenges
- DA reports only 1/3 confident about future of industry
- Milk production back to 25 year lows
- DA forecast of 8.1-8.3 billion litres in 2019-20 implies herd contracting around 160,000 head since 2017-18



## SHEEP LOOK VERY GOOD - BUT CAN IT CONTINUE?

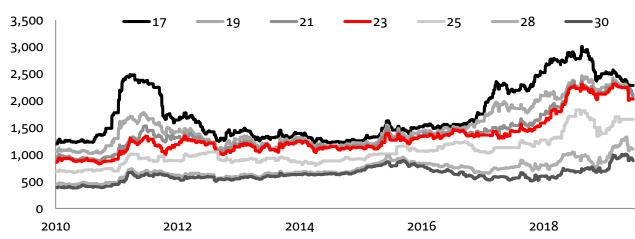
#### LAMB

National Trade Lamb Indicator, AUc/kg



#### WOOL

Southern region, by micron, AUc/kg



Source: NAB Group Economics, ABARES, Meat and Livestock Australia, Australian Pork, Ausmarket Consultants, Australian Bureau of Statistics, Bloomberg and Profarmer.

- Lamb price at record levels, wool good too, although a bit lower
- Lack of supply has been a price driver for what is now a niche product
- National flock was 163m in 1990-91, dropped to 68m by 2009-10. ABARES forecasts 69m flock in 2019-20.
- Risk for wool is consumer spending and trade war with China



#### **Important Notice**

Photo | Mai Thai

hold it. Please click here to view our disclaimer and terms of use.

This document has been prepared by National Australia Bank Limited ABN 12 004 044 937 AFSL 230686 ("NAB"). Any advice contained in this document has been prepared without taking into account your objectives, financial situation or needs. Before acting on any advice in this document, NAB recommends that you consider whether the advice is appropriate for your circumstances.

NAB recommends that you obtain and consider the relevant Product Disclosure Statement or other disclosure document, before making any decision about a product including whether to acquire or to continue to